

### **EASY GRAMMAR LESSONS**

Our lesson plans are designed to help you teach or reinforce a variety of grammar structures. They give students an opportunity to practice their English by performing different tasks in pairs and small groups. Our lessons are aimed primarily at lower level students and can be used with children or adults.

Each lesson consists of six activities.

### 1. A Written Record

This page is designed to help students organize their notes. It will enable them to keep track of all the new vocabulary and grammar structures they will be using. After you have taught the new material, have your students write the new words below each image. The new structures can be written in the note space provided.

### 2. Pair Work

Each lesson includes a pair work activity which gives students an opportunity to practice their English. All of the pair work activities are controlled tasks; most are information gaps. Students ask questions and provide information to their partner in order to finish the task.

### 3. Follow Up

Each pair work activity is followed by a written task to reinforce the new structure. The follow up task includes a series of questions about the pair work and fill-in-the-blank drills.

### 4. Listening

A listening task is included in every lesson. The teacher provides information to the students. The students circle the correct answers or fill in the blanks.

### 5. Group Activity

Each lesson concludes with a group activity designed to give students a chance to practice the new structure in a less controlled situation. Group tasks may consist of class surveys, games, or dialogues.

### 6. Review and Fun

Each lesson plan has one page to use for classroom review or as a homework activity. These review sheets consist of puzzles, games, word searches, scrambles, and other fun activities.

### **Teachers Notes**

Every document contains a teacher's page at the end of the lesson. Some lesson plans come with instructions on how to introduce and teach the target structure.

### **Flashcards**

Every lesson plan comes with a complete set of flashcards.

If you have questions or suggestions regarding our lessons, write to us at info@esl-library.com.




	/ ( )	4
Name:		1

# A WRITTEN RECORD

Write full sentences under each band member using relative clauses.





	2/1
Name:	0



### PAIRWORK

The Del Lingo's are a new and popular rock band. Each band member plays a different instrument, and they each live in different cities around the world. Using relative clauses, find out who lives in which city, and who plays which instrument by asking your partner.

Ex: Who's the band member who lives in Tokyo?

The Del Lingo's							
Tokyo							
Dr. Soul	3	Dave Rock	55	Bon Lingo			
electric guitar keyboard drums bass sings							
33	Max	33	Dr. Soul	33			
	Ι			l			
Dr. Soul	Max	Sister Sara	Dave Rock	Bon Lingo			
1.4			Son				

# FOLLOW UP

After you've finished the exercise above, answer the questions below.

1.	Who's the person who sits next to you in English class?
2.	Who's the person who teaches your English class?
3.	the person you admire most?
4.	the person in your class has the longest hair?
5.	the person in your class the shortest hair.

		2/1
Name:	5	0

111

B

### PAIRWORK

The Del Lingo's are a new and popular rock band. Each band member plays a different instrument, and they each live in different cities around the world. Using relative clauses, find out who lives in which city, and who plays which instrument by asking your partner.

Ex: Who's the band member who lives in Tokyo?

The Del Lingo's							
Tokyo	Tokyo Seoul Winnipeg Moscow Rio						
?	? Sister Sara	55	Max	3			
electric	keyboard	drums	bass	sings			
guitar	55	Bon Lingo	55	Sister Sara			
Dave Rock							
Dr. Soul	Max	Sister Sara	Dave Rock	Dan Linco			
Dr. Soul	Max	Sister Sara	Dave Rock	Bon Lingo			
1.43			309				

# FOLLOW UP

After you've finished the exercise above, answer the questions below.


Who's the nerson who sits next to you in Fnalish class?

<u>-</u> .	
2.	Who's the person who teaches your English class?
3.	the person you admire most?
4.	the person in your class has the longest hair?
5.	the person in your class the shortest hair

	( 25)
Name:	00

### LISTENING

Your teacher will tell you who is doing what action. Listen carefully and draw a line from the names to the correct pictures.



Marco / Stephan / Vladimir / Paulo / Keiko / Victor / Lauren / Tess /

### GROUP WORK

Get into groups of two or three and try to answer the following questions. If you're group doesn't know an answer, ask someone from the group next to you.

<ol> <li>Who's the man who played Luke Skywalker in Star Wars?</li> </ol>	
2. Who's the man who directed ET and Jurassic Park?	
3. Who's the woman who sings "Oops I did it again"?	
4. Who's the man who owns Microsoft?	_
5. Who's the woman from France who lead the army of Charles VII against	
English?	
Now (still in your groups) write 5 more questions to challenge other groups	with.
1,	
2	
	•
3	<del>-</del>
<b>5</b>	<del>.</del>
3	- -

	(( }	31
Name:	0	

# REVIEW AND FUN

Can you write a relative clause question for each of the answers below?

1. Who's the person who played Hans Solo in Star wars?
Harrison Ford is the person who played Hans Solo in Star Wars.
2
Thomas Edison is the person who invented the light bulb.
3
Alexander Graham Bell is the person who invented the telephone.
4
John Lennon is the person who wrote wrote "Imagine".
5
Leonardo De Vinci is the person who painted the Mona Lisa
6
Sean Connery is the person who played James Bond in the first 007 movie.
7
Mohandas Gandhi is the person who helped lead India to independence.
8
8 Keith Richards is the person who plays lead guitar for the Rolling Stones.
9
William Shakespeare is the person who wrote Romeo and Juliet.
10
Leonardo DiCaprio played Romeo in the film version of Romeo & Juliet.

	(C)	2
Name:		0

111

# Teacher's Notes

Aim: For students to learn to make statements and ask questions using relative clauses.

### Target Structure:

Who is the band member who plays guitar?

Who's the person who invented the light bulb?

Put the flashcards with the different rock band members up on the board. Then put the flashcard with the picture of the whole band together up on the board.

Ask your students: Who's the person who plays guitar?

Students: Sean is the guy who plays guitar.

Have one student in the class ask another student another relative clause question with a different band member. And repeat with all the other band members.

After you've gone over the vocabulary and target structure, hand out the worksheets, and have your students write full sentences about each band member on page one.

# Pair Work (Give Sheet A to one student, and Sheet B to the other.)

Have students work in pairs to complete the missing information. They should ask each other questions and write the answers in the blank boxes.

eg. Who's the band member who lives in Tokyo? Dr. Soul is the band member who lives in Tokyo.

# Follow Up

When they are finished the pair work, have your students work alone on the follow up activity to review their writing skills for this structure.

	( Z
Name:	50

## ...Teacher's Notes Continued

# Listening

For this task it's up to you (the teacher) to decide what character is doing what action. Make statements to the class. Your students should listen and draw a line from the name to the correct picture.


As a follow up, have your students write out full sentences about each character.

# Group Work (Survey)

Put students in small groups and have them try to figure out the answers to the trivia questions. If they don't know, encourage them to ask another groups (using a relative clause question.)

1. Mark Hamil 2. Steven Spielberg 3. Britney Spears 4. Bill Gates 5. Joan of Arc

For the second part, the students should work in groups to create their own trivia questions, and see if members from other groups can answer them.



# CHARLIE

